

### STANDARD POUCH







# BERKSHIRE LABELS

#### CREATE THE RIGHT IMPRESSION

### STANDARD POUCH TOLERANCES

PAGE 2 OF 6

The conversion machine, like all machines will have tolerances. It's not uncommon to see +/- 2mm up/down and left and right on each impressions. See below recommended guidelines to consider whilst doing the design.



ARTWORK

POSITIONING

**GUIDELINES** 



Movement Left

Movement Right



Movement Up



Movement Down

Due to movement within the machine the pouch artwork can seem misaligned in any direction so bleed can be added.

# BERKSHIRE LABELS CREATE THE RIGHT IMPRESSION

### STANDARD POUCH WINDOW POSITIONING

PAGE 3 OF 6

Product windows can play a vital role in your design. Think about the postioning and what will and will not work. Never place a window within a seal area.



Front window, not too low or high.



Avoid postioning too low as crumbs are likely to show depending on product.



Don't postion to high as may not see the contents. Also if you place window over the zipper you will see the zipper profile.



If the window wraps around the pack, please be aware you will see the seal areas.

# BERKSHIRE LABELS CREATE THE RIGHT IMPRESSION

### STANDARD POUCH PLATE JOINS

When printing digitally there can be a visible gap or overlap when the artwork repeats. Normally we allow a 1mm cut back on each edge of design.



If laminate is clear, not so visible.




If foil substrate again very visible.

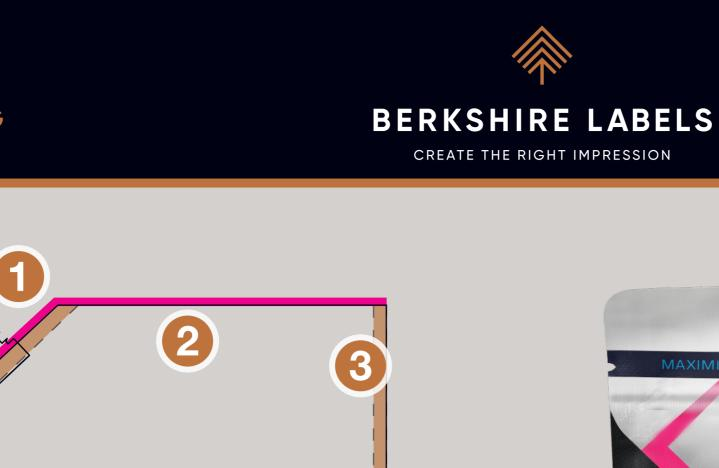


# If white on dark background very visible.





Possible overlap or gap within the repeat printing process.









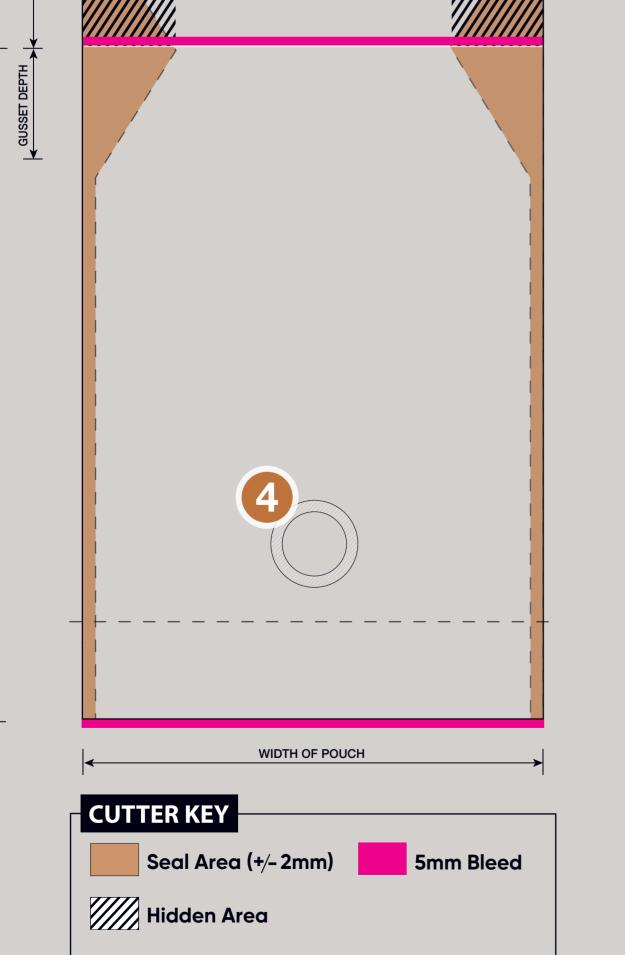
STANDARD POUCH

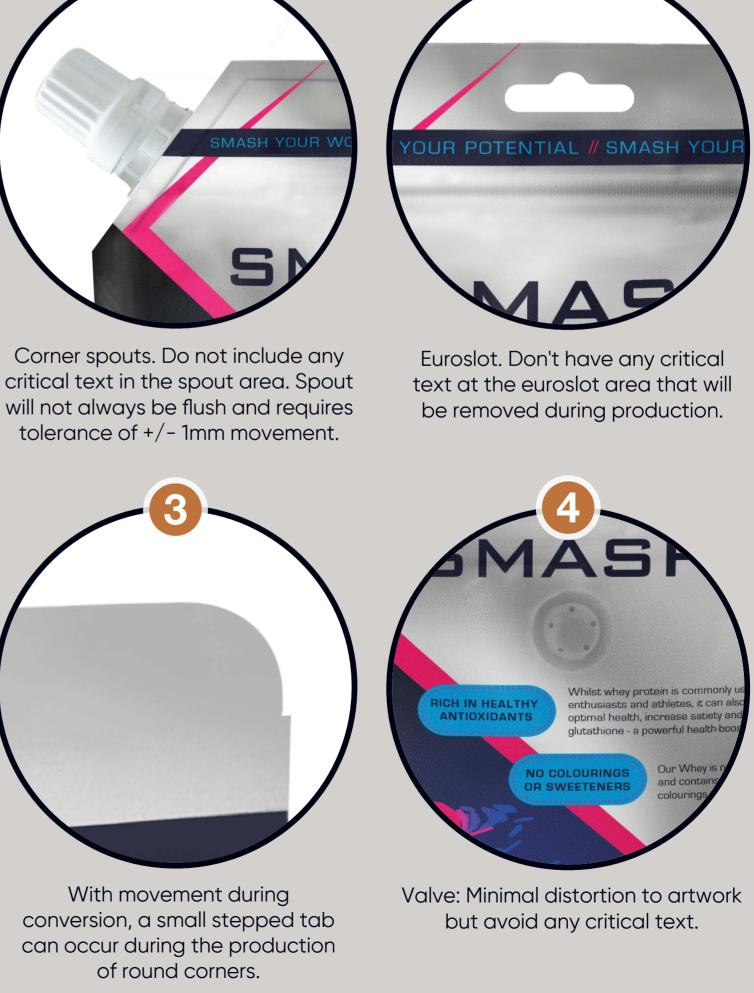
POUCH WITH ADDITIONAL FEATURES

#### ARTWORK POSITIONING GUIDELINES



HEIGHT OF POUCH





# BERKSHIRE LABELS CREATE THE RIGHT IMPRESSION

### STANDARD POUCH INFORMATION

PAGE 6 OF 6

### Sizing Chart

Pouch Size Range	Width	Height	Gusset			
Pouch Type	Min mm	Max mm	Min mm	Max mm	Min mm	Max mm
Doy without zipper	80	350	100	400*	25	65*
Doy with zipper	80	350	125	400*	25	65*
Pillow pouch without zipper	80	400	80	400*	n/a	n/a
Pillow pouch with zipper	80	400	100	400*	n/a	n/a

\*Max reached running multi web

### How to Supply Artwork

Files need to be supplied back to us as a vector PDF, with fonts outlined, converted to CMYK (not in RGB colour-space), un-flattened with all layers still intact.

All Pantones will be converted to CMYK. If you require a match to a Pantone colour, please speak to your account manager to discuss.

Stand up pouches are available from Berkshire Labels in a range of base materials in silver, white and clear to suit the needs of the product. Various laminated finishes can enhance the aesthetics.

The table below is a general guide for popular material choices by product type. Please do not hesitate to call our team on 01488 683628 to discuss any pouch requirements you may have.

Material	Barrier	Finish	Use	Good for
PET/ALU/PE	Ultra High	Silver	Spouted & Non Spouted Pouches	High alcohol content drinks, Long shelf life dry tea / coffee dehydrated food and beverages
METPET/PE	High	Silver	Spouted & Non Spouted Pouches	Dry Pet Food Medium Shelf life dry beverage coffee and tea long life snacks crisps and nuts Personal care products Meat and fish
PET/PEEVOH	High	Clear / White	Spouted & Non Spouted Pouches	Dried fruit and nuts Personal care products Powder detergent Meat and fish
PET/PE	Medium / Low	Clear	Non Spouted Pouches	Non degradable foods Pasta Synthetic materials Garden Products
PE/PEEVOH	High	Clear	Non Spouted Pouches	Dried fruit and nuts Personal care products Powder detergent Meat and fish
PE/PEEVOH	High	Clear	Non Spouted Pouches	Dried fruit and nuts Personal care products Powder detergent Meat and fish
METOPP	High Barrier	Silver	Flow Wrap / Printed film	Long shelf life snacks Crisps Popcon Cereal bars
ВОРР	Low Barrier	White	Flow Wrap / Printed film	Pet treats Short shelf life dry snacks non degradable light weight products